

Developing a Measure of Fatigue for Deaf and Hard of Hearing Students



Maziarz, S., Rohatyn-Martin, N., Hayward, D., McQuarrie, L., Zarezadeh kheibari, S., MacEwan University, University of Alberta

Introduction

Fatigue is a common experience among students, and has been shown to impair motor processes and cognitive functions, inevitably leading to poor academic performance (Kronholm et al. 2015, Mizuno et al. 2011).

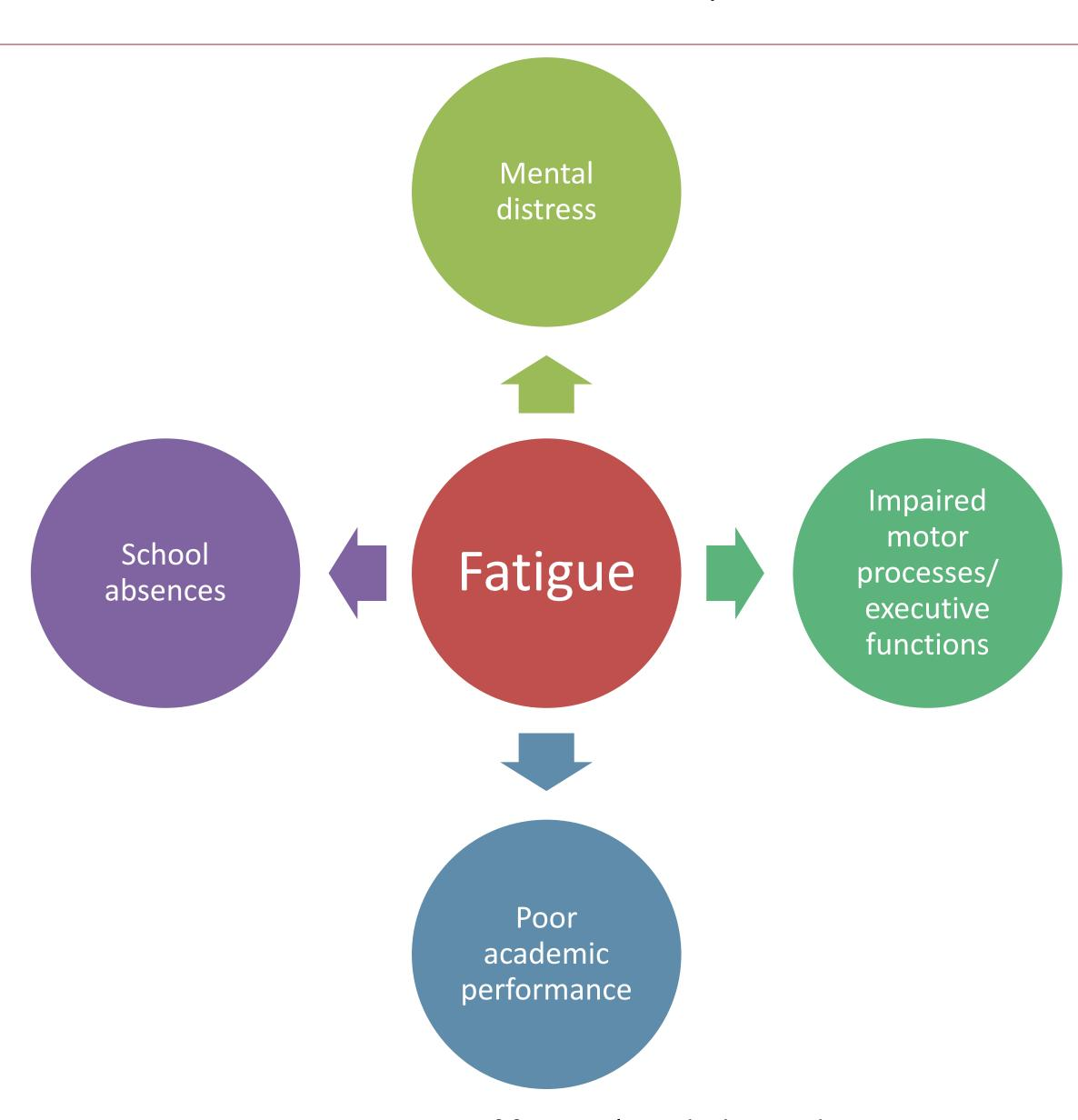



Figure 1. Outcomes of fatigue (Kronholm et al., 2015, Mizuno et al., 2011)

Fatigue is an especially prevalent problem for students who are D/HH as they must generate increased auditory and visual efforts to attend information in the classroom, leading to increased levels of cognitive and physical fatigue (Rohatyn-Martin & Hayward, 2016). Many measures of fatigue exist, but none specifically address fatigue in D/HH students. To remedy this, the present study examined existing measures of fatigue to inform the development of a measure specifically for D/HH students.



Methods

Literature Search

- Search terms included: ((measure OR survey OR questionnaire) AND fatigue) and ((develop* OR validat*) AND (measure OR survey OR questionnaire) AND fatigue)
- Databases searched: Web of Science, PubMed, JSTOR

Results

What makes a good measure?

- Clear, unambiguous language
- Appropriate length (Robinson, 2018)
- Items generated based on experience of intended participants
- High internal reliability
- High construct validity
- High criterion validity



QUESTIONNAIRE

Preliminary items should be generated based on focus group interviews and a preliminary version of the measure administered. Statistical tests are used to determine the reliability and validity of the items, and can also assist in eliminating redundant items.

Unidimensional or multidimensional?

There is no general consensus on whether fatigue should be assessed with a unidimensional scale (i.e. as a score totaled over multiple categories) or a multidimensional scale (i.e. assess scores for each category individually) (Lai et al., 2007). When considering existing measures of fatigue, a unidimensional approach seems to be the most common. An ideal measure would address each dimension of fatigue that D/HH students experience (cognitive fatigue, physical fatigue, and socialemotional fatigue) (Bess & Hornsby, 2014), which can be done with a unidimensional or multidimensional measure.

Response format

Several response formats exist, the most common of which is the Likert scale (Hinkin, 1998). The 5point and the 7-point Likert scale are largely regarded as the optimal number of response points as they tend to produce higher quality data than shorter or longer scales (Robinson, 2018). Additionally, Detmar et al. (2006) found that a 5-point Likert scale was preferred by adolescents in comparison to other response formats.

Question category	Likert value				
	0	1	2	3	4
Perceived impact	No opinion	No impact	Slight impact	Considerable	Great impact
Frequency of occurrence	Never	Seldom	Occasionally	To a considerable degree	Almost always

Figure 2. Example of 5-point Likert scales measuring severity and frequency of occurence



Social Sciences and **Humanities Research** Council of Canada

Grant number

430-2019-0561



Conclusions

Significance and next steps

Identifying fatigue in D/HH students is the first step in identifying and implementing strategies to mitigate fatigue and improve educational outcomes. The next steps of this research is to generate preliminary items based on the information gathered from focus groups interviews with D/HH students, parents of D/HH students, and professionals with experience working with D/HH students.

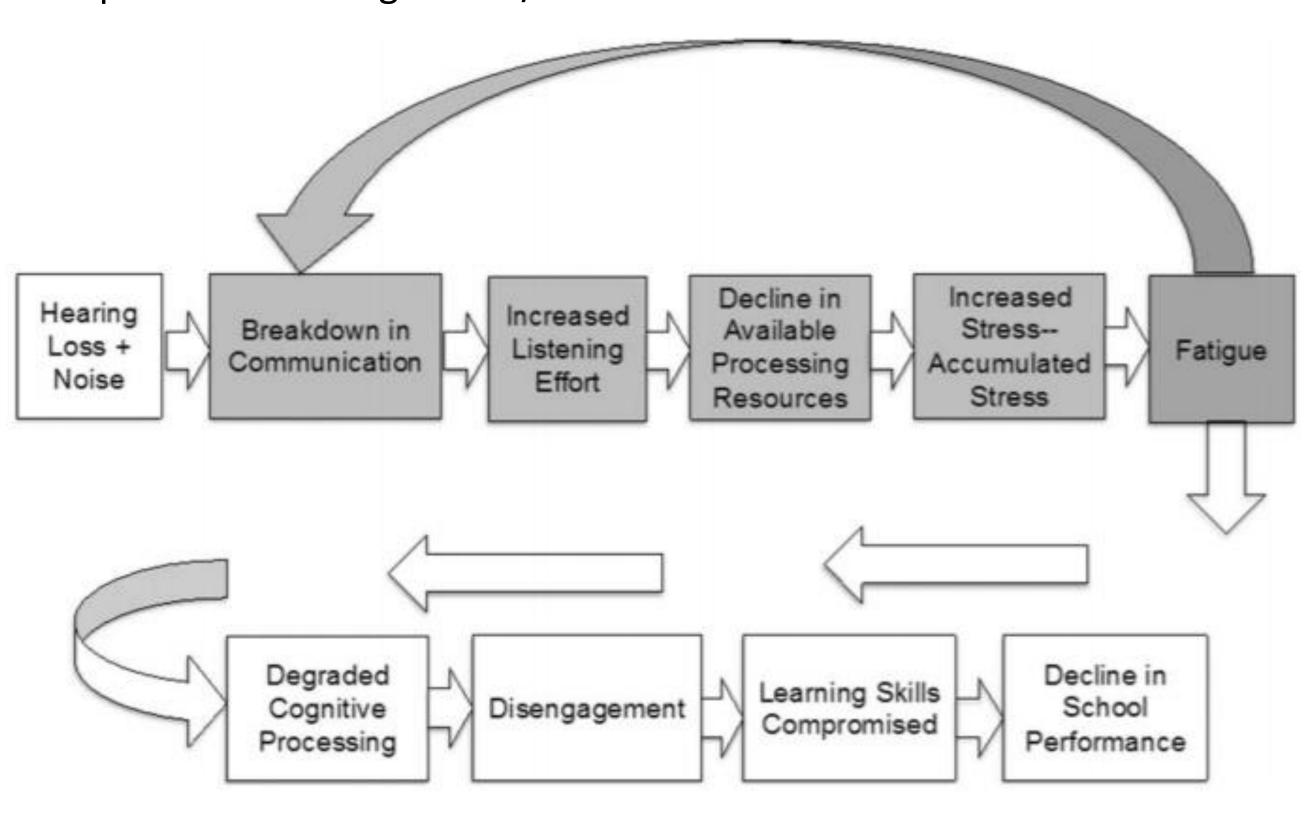


Figure 3. Factors contributing to fatigue in D/HH students and the outcomes of fatigue (Bess & Hornsby, 2014)

References

Bess, F. H., & Hornsby, B. (2014). The complexities of fatigue in children with hearing loss. Perspectives on Hearing and Hearing Disorders in Childhood, 24, 25. https://doi.org/10.1044/hhdc24.2.25

Detmar, S. B., Bruil, J., Ravens-Sieberer, U., Gosch, A., Bisegger, C., & European KIDSCREEN group. (2006). The use of focus groups in the development of the KIDSCREEN HRQL questionnaire. Quality of Life Research: An International Journal of Quality of Life Aspects of Treatment, Care and Rehabilitation, 15(8), 1345–1353. https://doi.org/10.1007/s11136-006-0022-z

Rohatyn-Martin, N., & Hayward, D. (2016). The challenge of fatigue for students who are deaf or hard of hearing in inclusive classrooms. The International Journal of Learner Diversity and Identities, 23(3), 23–31. https://doi.org/10.18848/2327-0128/CGP/v23i03/23-31

Hinkin, T. R. (1998). A brief tutorial on the development of measures for use in survey questionnaires. Organizational Research Methods, 1(1), 104–121.

Kronholm, E., Puusniekka, R., Jokela, J., Villberg, J., Urrila, A. S., Paunio, T., Välimaa, R., & Tynjälä, J. (2015). Trends in self-reported sleep problems, tiredness and related school performance among Finnish adolescents from 1984 to 2011. Journal of Sleep Research, 24(1), 3–10. https://doi.org/10.1111/jsr.12258

Lai, J.-S., Cella, D., Kupst, M. J., Holm, S., Kelly, M. E., Bode, R. K., & Goldman, S. (2007). Measuring fatigue for children with cancer: Development and validation of the pediatric Functional Assessment of Chronic Illness Therapy-Fatigue (pedsFACIT-F). Journal of Pediatric Hematology/Oncology, 29(7), 471-479. https://doi.org/10.1097/MPH.0b013e318095057a

Mizuno, K., Tanaka, M., Fukuda, S., Imai-Matsumura, K., & Watanabe, Y. (2011). Relationship between cognitive functions and prevalence of fatigue in elementary and junior high school students. Brain and Development, 33(6), 470-479. https://doi.org/10.1016/j.braindev.2010.08.012

Robinson, M. A. (2018). Using multi-item psychometric scales for research and practice in human resource management. Human Resource Management, 57(3), 739-750. https://doi.org/10.1002/hrm.21852